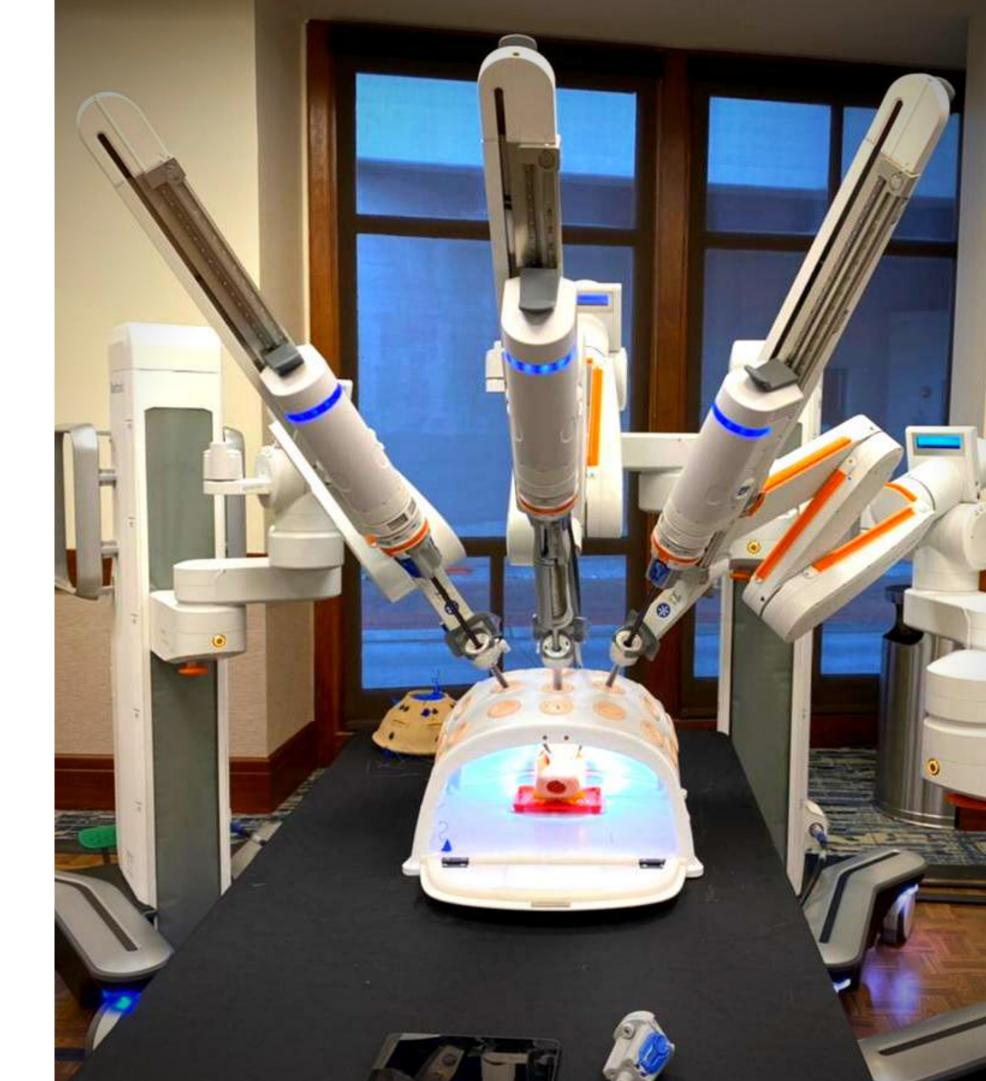


Advanced simulation for partial nephrectomy and radical prostatectomy

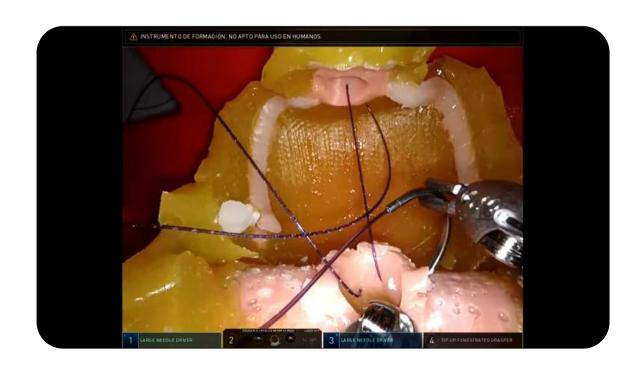
www.urotrainer.com



Simulation for uro-oncology

Urotrainer is the new standard to practice partial nephrectomy and nerve-sparing radical prostatectomy. It is a flexible solution focused on providing continuous, standardized, realistic, and ethical education.

Our simulators are high-fidelity phantoms developed to practice the step-by-step of these surgeries. We pursue excellence in minimally invasive surgery by offering hands-on courses and individual training sets, both for novice and experienced surgeons from all over the world.







Cadaver-free **realistic hands-on** training



Different levels of simulation scenarios



Continuous and standardized practice



Experts feedback and on-demand courses



Global access with remote trainings by Zoom



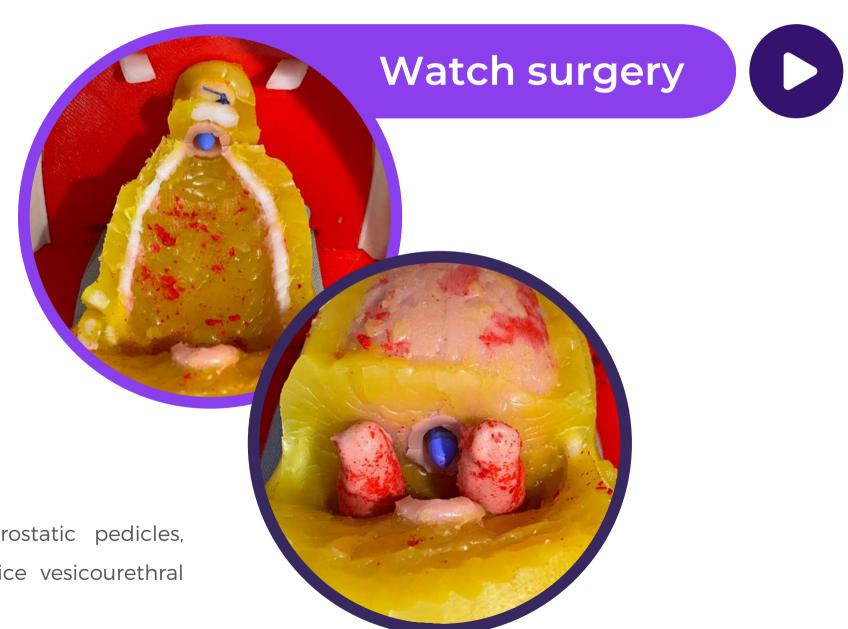
Scientific validation

Hands-on training models

Prostate phantom for nerve-sparing radical prostatectomy - 2023 optimized model



The model includes the bladder, neurovascular bundles, seminal vesicles, prostatic pedicles, puboprostatic ligaments, and dorsal venous complex. Modular section to practice vesicourethral anastomosis.

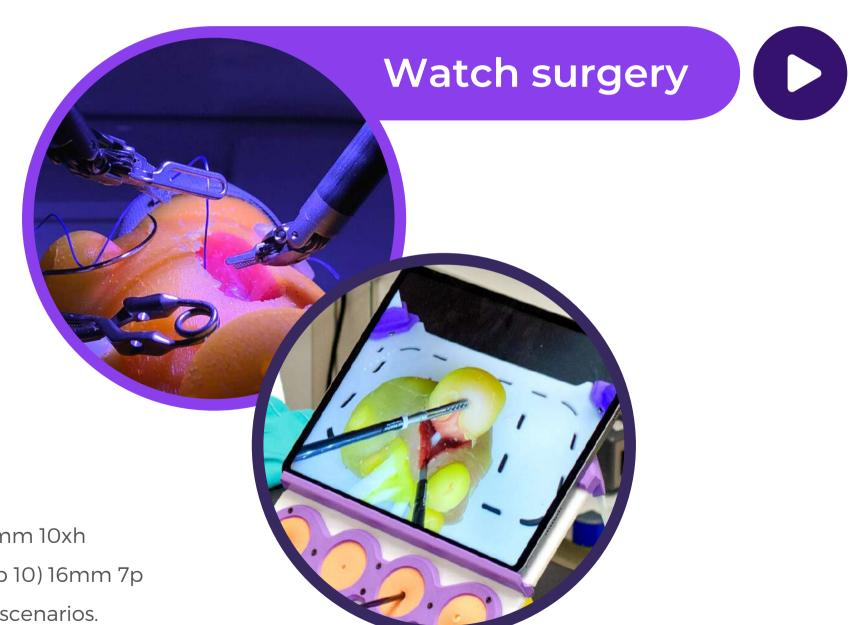


Hands-on training models

Kidney phantom for partial nephrectomy - 2023 optimized model



Contains 11 tumors and 2 cysts. Tumors RENAL scores are as follows: 1) 15mm 4a 2) 20mm 10xh 3) 15mm 7xh 4) 15mm 4a 5) 35mm 7x 6) 35mm 7a 7) 15mm 9x 8) 15mm 4p 9) 15 mm 5p 10) 16mm 7p 11) 15mm 4p | Model is completely surrounded by a fat layer offering multiple surgical scenarios.



Urotrainer's Academy 2022













MARCH 21

JULY 21

SEPTEMBER 21

NOVEMBER 21

FEBRUARY 22

First Urotrainer Course
16 urologist training remotely

Course with CAU
41 urologist training remotely

doi.org/10.1097/JU.0000000000001966.02

AUA Scientific Validation

Course with AUCA
33 urologists training remotely

Course with AAU
20 urologists training remotely













MARCH 22

VNiVERSiDAD DSALAMANCA

MAY 22

New Orleans

AUGUST 22

SEPTEMBER 22

OCTOBER 22

DECEMBER 22

Course with U. Salamanca
17 urologists training on-site

AUA22 UroResidency Challenge Course with CMUN
50 urologists training on-site

Course with AUCA 40 urologists training on-site

Course with CAU
40 urologists training on-site

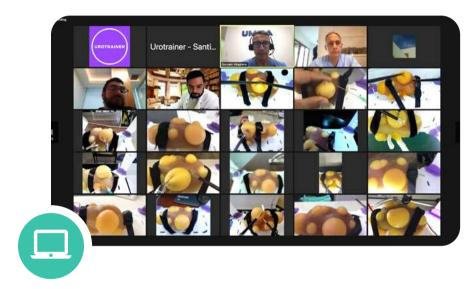
Course with SDU20 urologists training on-site

Organize a course - Urotrainer Experience

On-site or remote hands-on training with real-time proctorship







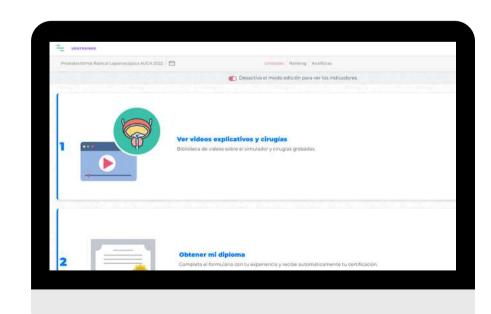












How do we support each course?

- Simulation models
- Laparoscopic training boxes (optional)
- Surgical instruments (optional)
- Urotrainer proctors (usually combined with local proctors)
- Online platform with classes and surgical videos
- Training certification
- Logistics

Suggested Academic Program

Partial Nephrectomy Training - 4hs

INITIAL - Basic skills and small masses

- PN 1 Tumor #4 15mm RENAL 4a
- PN 2 Tumor #9 15mm RENAL 5p
- PN 3 Cyst + Tumor #10 16mm RENAL 7p

ADVANCED - Complex tumors (hilar and endophitic)

- PN 1 Tumor #6 35mm RENAL 7a
- PN 2 Tumor #7 15mm RENAL 9x
- PN 3 Tumor #2 20mm RENAL 10xh

90% hands-on activity. Each participant will complete at least 3 partial nephrectomies, training resection, vascular management, and suturing.

NS Radical Prostatectomy Training - 4hs

STEP 1: Theory + Hands-On

Puboprostatic ligaments and dorsal venous complex management.

STEP 2: Theory + Hands-On

• Bladder neck.

STEP 3: Theory + Hands-On

• Prostatic pedicles and neurovascular bundles.

STEP 4: Theory + Hands-On


Vesicourethral anastomosis.

90% hands-on activity. Each participant will have the chance to practice vesicourethral anastomosis twice.

International & Scientific Validation

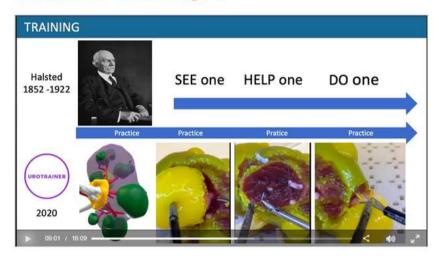








Surgical Simulator for Laparoscopic Partial Nephrectomy for Renal Cell Carcinoma - Gonzalo Vitagliano





Clients & Partners


























WHY Urotrainer?

Superior training experience and flexibility

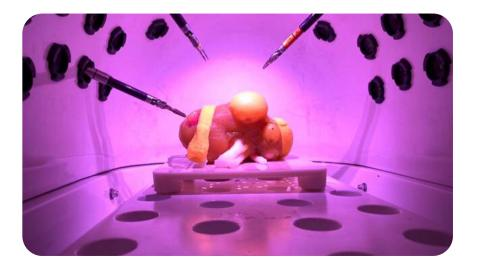


- Multiple realistic scenarios with advanced levels for experienced surgeons. Suture pads or E-BLUS exercises are practical but not motivating.
- Easy to manipulate and to stock compared to hydrogel models.

 Long expiration date (+12 months). No refrigeration needed.
- Cost-effective: The kidney model allows at least 15 procedures while the prostate has a modular design to repeat vesicourethral anastomosis training.
- Best way to showcase surgical equipment.
 High-realism and non-organic waste. Ethical cadaver-free simulation.







Collaborators



MEDICAL DIRECTOR

Dr. Gonzalo Vitagliano

Professor of Urology
Fellow in Laparoscopic Urology
Head of Uro-Oncology and Uro-Laparoscopy
German Hospital of Buenos Aires



Dr. Alvaro Juarez Soto

Head of Urology at Hospital de Jerez
Vicepresident Asociación Andaluza de Urología
Country coordinator of the Uro-Oncology Group
from the Spain Urology Association (AEU)



Dr. Clovis Fraga

Director Robotic Surgery - Htal. Português de Beneficência em Pernambuco Professor and instructor of Urology - IRCAD Fellow in Advanced Laparoscopy and Robotic Surgery - Clinique Saint Augustin



Dr. Alberto Jurado

Head of Renal Oncology and
Retroperitoneal Pathologies
Italian Hospital of Buenos Aires
Member of New York Section AUA



Dr. Miguel Gonzalez Dominguez

Head of Uro-oncology

Centro Médico Nacional de la Raza

Head of Robotic Surgery - Htal. Español

Professor of Urology - UNAM

Secretary - Colegio Nacional Mexicano de Urología



Dr. Alejandro Rodriguez

Chief of Urology and Urologic Oncology
Samaritan Medical Center
Fellow in Uro-Oncology and Laparoscopy
Université de Rennes I
General Secretary CAU



Dr. Elias Bodden

Director Robotic Surgery

Hospital Pacífica Salud Panamá

Fellow Advanced Laparoscopy

Clínica Santa María - Santiago de Chile

Former President Soc. Panameña de Urología



Dr. Manuel Diaz

Professor of Urology

Department of Uro-Oncology

Clínica Santa María - Santiago de Chile

Fellow in Laparoscopic Urology



Dr. Andres Correa

Assistant Professor

Department of Surgical Oncology

Division of Urology and Urologic Oncology

Fox Chase Cancer Center – Philadelphia, USA

Contact



simulation@urotrainer.com



/company/urotrainer



+34 634 48 2092



@urotrainer



www.urotrainer.com



@urotrainer

Want to see Urotrainer in action?



Watch RARP simulation

















Training is caring

